

770 DOOR CLOSER FOR USE ON TIMBER, METAL AND ALUMINIUM DOORS

- Size 2 to 4 Position Adjustable
- Door Sizes 850mm to 1100mm Wide
- Door Weight 40kg to 80kg
- 180 Degree Opening
- Non Handed
- Adjustable Back Check
- Parallel Arm Bracket (optional extra)
- Track Arm Application Available

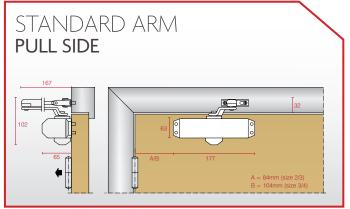


Fire Rated

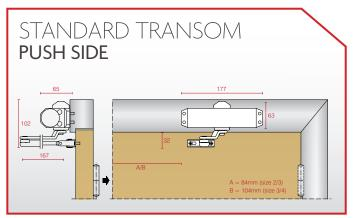
APPLICATIONS

The 770 Door Closer was designed for the budget conscious in mind. Non handed and easy to install the 770 Door Closer includes features such as adjustable back check, latching and closing speeds. Parallel-arm applications are possible with the addition of the parallel-arm bracket which is available separately. **Standard Finishes:** SIL = Silver, SSS = Satin Stainless Steel, PSS = Polished Stainless Steel

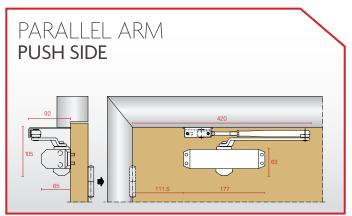
770 DOOR CLOSER



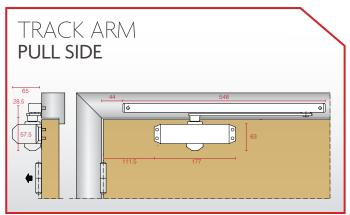
Provided the site conditions allow, an opening angle of 180 $^{\circ}$ is possible with this installation. Please note that using measurements A or B will provide different spring strengths.



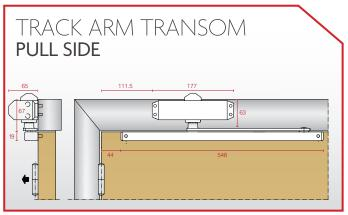
Provided the site conditions allow, an opening angle of 180° is possible with this installation. Please note that using measurements A or B will provide different spring strengths.



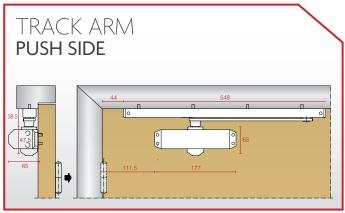
Provided the site conditions allow, an opening angle of 180° is possible with this installation. Please note that using this installation a size 3 spring strength is achieved.



Provided the site conditions allow, an opening angle of 160° is possible with this installation. Please note that using this installation a size 3 spring strength is achieved.



Provided the site conditions allow, an opening angle of 160° is possible with this installation. Please note that using this installation a size 3 spring strength is achieved.



Provided the site conditions allow, an opening angle of 120° is possible with this installation. Please note that using this installation a size 3 spring strength is achieved.

ACCESSORIES



Stainless Steel Cover SSS or PSS



Track Arm Incl. Hold Open SIL – SSS – PSS



te 915 Parallel Bracket with 28mm Drop Down



www.sabre.com.au